



Leadership Team

Bradley Carson

Founder, CEO, Board Member

30+ years leading the creation, commercialization and selling of innovative technology solutions for some of the world's largest food, beverage, pharmaceutical, and pharmacy companies, including Merck-Medco, AstraZeneca, Omnicare and Körber Pharma

Design & startup of world's two largest automated pharmacies together automatically filling over 2.5M prescriptions weekly

Design & startup of 33 central fill pharmacies with custom software, proprietary workflow and fully automated robotic solutions

Serial inventor with 24 issued patents























Chandler Rapson

Chairman

Founder of Rainmaker, Inc., a private equity firm specializing in healthcare and healthcare technology

Chairman and Founder of Facility One Technologies, Smart Reach Technologies and Somnomed Technologies

Demonstrated record of helping companies rapidly achieve their growth initiatives, including prescription drug benefits companies, software compliance companies (340B Technologies) and third-party administrators (TPA's)

Realizing explosive growth and an average estimated valuation improvements of 13X within 36 months with most recent exit was \$200M (Parthenon)

Ryan Rush

Board Member

Serial entrepreneur started and currently operating multiple, privately held wholesale distribution companies since 2002

Founded Universal Packaging servicing industrial and healthcare companies such as Rite-Aid, Cardinal Health, CVS and other pharma and pharmacy companies

Co-founder of Universal Foam Products, the largest national reseller of expanded polystyrene products to manufacturers, contractors and consumers

Founder of Hunt Valley Capital, a private wealth fund investing in early-stage companies



All Pharmacy Sectors Face Pressures

Staffing, Margins and Services:

Pharmacist roles continue to change and expand

Difficult to attract and retain qualified staff

Staff increasingly unreliable while demanding higher wages

Resulting in increasing error rates and poor customer service

Current Technology Solutions are:

Focused on pills (tablet / capsule) type medications

Most are based on two different, 25+ year old, 3rd party **technology platforms**

Most providers cobbling disparate technologies together via software





Automated Hardware & Software Solutions

Software can be deployed as a standalone solution or integrated with one of our multiple carousel technologies

ACCUTRIEVE'S CAROUSEL PLATFORM

One Carousel
Multiple Solutions

Order Fulfillment

Controlled Substance

First Dose Dispensing

TelePharmacy / Remote

Packaging Support

Inventory Kitting

Point of Use Dispensing

Will Call Pickup

Sorting / Staging

ACCUTRIEVE'S SOFTWARE PLATFORM Reporting Dashboards / Displays Administrative Console Reorder **Inventory** Receiving **Management** Replenishment **Manual Workstation(s)** Order **Mobile Workstation(s) Fulfillment** Replenishment QA / Exception Workstation(s) **Verification Workstation(s)** Order **Manual Workstation(s) Sorting Workstation(s)** Staging Carousel(s) Order **Manual Workstation(s)** Shipping Will Call Workstation(s) Carousel(s)



Workflow & Process Overview

Fill scripts 4X ~ 5X faster (120 to 150 Rx's per hour)

4X ~ 5X INCREASE IN SCRIPTS PROCESSED PER HOUR!

AUTOMATICALLY RETRIEVE ITEMS FROM BATCH

ITEM SCANNED FOR VERIFICATION VERIFY CORRECT MEDICATION ITEM / PRODUCT

PRINT PRESCRIPTION LABELAFTER VERIFICATION OF CORRECT NDC & DISPENSE QTY

APPLY LABEL(S) TO ITEM(S) OR CONTAINER(S)

SCAN PRESCRIPTION LABEL VERIFY CORRECT PATIENT / CUSTOMER

SCAN MEDICATION ITEM BARCODE RE-VERIFY CORRECT MEDICATION ITEM / PRODUCT

PLACE VERIFIED MEDICATION ITEM TO TOTE



Unit Economics

Average Deal: 2 Carousels + 1 Workstation + Software Licensing + Service and Support

Effective Revenue contract 10 years*
Increases Pharmacy overall efficiency
Fill scripts 4X to 5X faster than before
Average deal Replaces 2 Techs & 1 Pharmacist
Pharmacy savings \$220K to \$300K annually

Installation Fee	\$20,000
Monthly Fee	\$3,350
Annual	\$40,200
MRR	\$3,350
Lifetime Value	\$402,000
Gross Profit	85% \$331,000
Breakeven 15 Months	\$71,000



^{*} Contract is three year auto-renew but in reality it is a lifetime revenue stream

Carousel Workflow Video



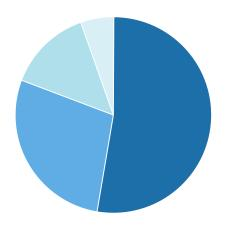


U.S. Pharmacy Automation Market

Accutrieve's solutions can service ANY vertical pharmacy segments (65K+ pharmacies)

Global Pharmacy Automation Devices Market

\$6.0B global market in 2023



Revenue breakdown 2022 (%)

- Retail Pharmacy
- Inpatient Pharmacies
- Outpatient Pharmacies
- Pharmacy Benefit Management Organizations and Mail-Order Pharmacies

U.S. Pharmacy Automation Devices Market



Market size by system 2020 - 2030

- Medication Dispensing Systems
 - Packaging & Labeling Systems
 - Storage & Retrieval Systems
 - **Automated Medication Compounding Systems**
- Tabletop Tablet Counters



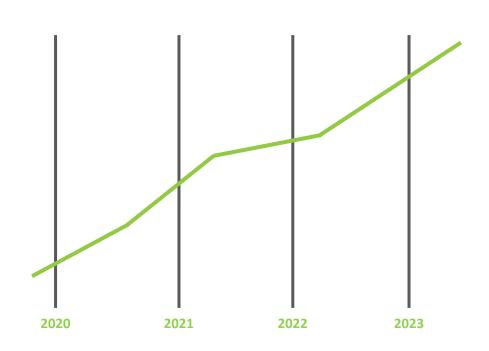
Competitive Landscape

	ACCUTRIEVE AUTOMATED PHARMACY X SOLUTIONS	⊗ BD <i>₂</i> ≈Parata	RXSAFE®	√ ScriptPro.	Omnicell	Innovative Pharmacy Solutions	A
Inventory Management	Enterprise	Enterprise	Limited	Enterprise	Enterprise	Limited	Limited
All Medication Types 3000 - 4000 SKUs	All	All	Pills	Pills	All	Pills, IV's	Pills
Packaging Automation 35% - 50% of Volume	Vial Supports Pouch Blister	Vial Pouch Blister	Vial Pouch Blister	Vial Pouch Blister	Blister	Vial Pouch	Vial Pouch (BD)
Workflow / Central Fill	Single Workflow	Multiple Workflows	Multiple Workflows	•	Multiple Workflows	Multiple Workflows	Multiple Workflows
Automated AS/RS Automated Storage & Retrieval System	All Scripts All Medications		Stock Bottles Only (limited)		Vertical Carousel (slow)	Vertical Carousel (slow)	Smart Shelf (limited)
Sorting, Staging, Will Call	All	Will Call Only	Will Call Only	Will Call Only	Will Call Only	Will Call Only	
Point of Care Dispensing	Higher SKU & QTY	Cubex			Multiple models	MedSelect	
Keyboardless Operation	Absolute Quality						
On-Demand Label Printing	Enables Batching	Automation Only		Automation Only	Automation Only	Automation Only	Automation Only
Work To Tote	Core Process	Central Fill Only			Central Fill Only	Central Fill Only	Central Fill Only
Price Range	\$\$	\$\$\$\$\$	\$\$\$\$	\$\$\$\$	\$\$\$\$\$	\$\$\$\$	\$\$\$\$\$



Sales & Milestones

Original Raise \$1.987M



Satisfied Customers:







2020

Company formed Q4-19 Developed carousel prototypes Developed initial software prototypes

2021

Built production ready carousels Built production ready software platform Developed 4 carousel workflows Developed 5 workstation types

2022

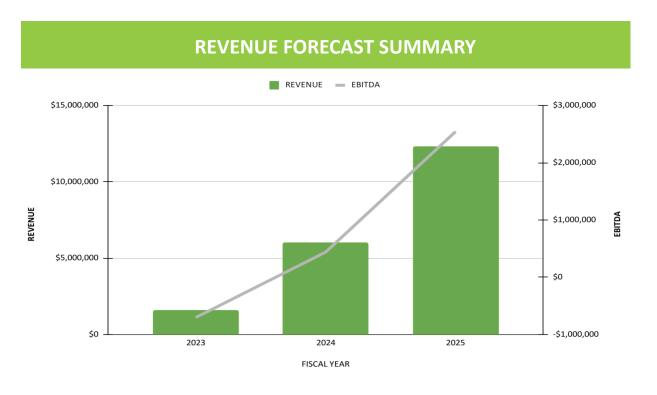
Sold and implemented 6 carousels to 3 customers Developed sales, solutioning, onboarding, support Developed additional features and functionality

2023

Transitioning to Lease vs CapEx model Focused on sales and growth **Provisional Patent Filing Current Raise** Special \$1.250...



Financial Summary



P&L SUMMARY (in 000's)						
FISCAL YEAR	2024	2025	2026			
REVENUE	\$ 1,536	\$ 5,964	\$ 12,261			
COGS	\$ 744	\$ 2,827	\$ 5,560			
GM	\$ 793	\$ 3,137	\$ 6,701			
%	52%	53%	55%			
EXPENSES	\$ 1,496	\$ 2,698	\$ 4,157			
EBITDA	\$ (703)	\$ 439	\$ 2,544			
BURN	\$25	0	0			

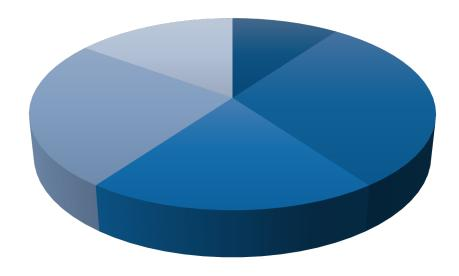
Current Operational Burn Rate < \$25K / Month



Investment Opportunity

\$1,250,000 Raise \$5,000,000 Pre-Money Valuation Funding \$4.5 Million pipeline of current orders and commitments

Raise \$1,500,000



Pre-Money Valuation \$8,000,000

Aggressively go to market
Increase organic and inorganic sales
Inventory purchases for MRR model
Hire minimal but critical staff
Strategic product & interface development

65% Pharmacy hardware and software installations

11% Personnel

9% Operations

8% Marketing & Sales

7% Product Development



Pharmacy Pipelines

Long Term Care Pharmacies
Central Fill Pharmacies
Retail Chain Pharmacies
Retail Independent Pharmacies
Onsite Clinic Pharmacies
Federally Qualified Centers Pharmacies







